# Evaluation of the World Biotech Tour at Scitech – Perth Science Festival



Léonie and Richard Rennie

Presentation to WA Science Communicators, Perth, 27-07- 2017

## In this presentation...

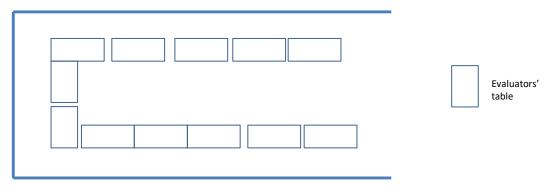
Aim of the World Biotech Tour:

to demonstrate the relevance, excitement and wonder of biotechnology.

- Evaluation at the Perth Science Festival
- Data collection methods
  - Exit survey
  - Field observations
- Results of Exit Survey
- Observations of problems and how it might be done better

#### In the Scitech WBT marquee...

Large rectangular tent, open at one end, tables down three sides, presenters usually behind tables



A range of activities and exhibits relating to biotechnology,

- Lab-in-a-Box Activities run mainly by Scitech staff,
- pairs of Student "Ambassadors" discussing their projects,
- hands-on displays, including taste testing, virtual reality in a cell, skin sensitivity to sun

## The exit survey

**Target audience:** anyone who could understand the questions! But try to get a mix of age and sex

#### **Desirable features:**

- Address the aim of WBT
- 2. Fit on one page
- Easy to understand
- 4. Quick to complete

#### **Content:**

- 1. Demographics: check boxes for age, sex, and why they came
- 2. Attitudes: Seven word pairs of opposite meaning
- 3. Personal Perceptions: Three rating scale items

## **Survey items - demographics**

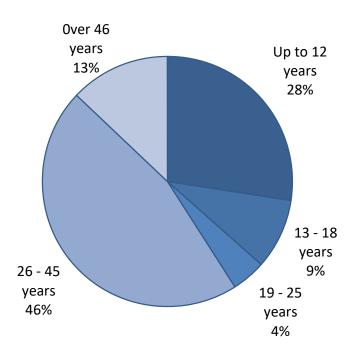


Figure D1. Age distribution of respondents (n = 317)

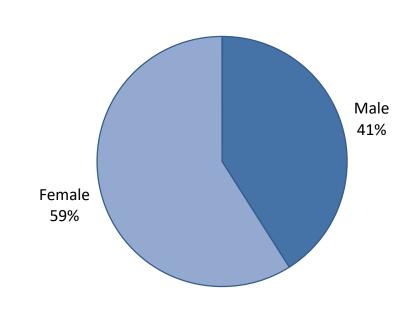
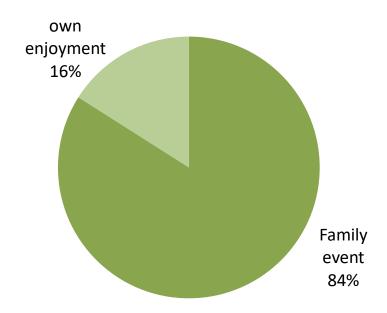


Figure D2. Sex distribution of respondents (n = 300)

# Survey items – demographics, why come?



## **Survey items - attitudes**

#### Please tell us about your impressions of this Biotechnology event

Put a tick in a box on **each** line at the position which fits how you thought about your experience

Educational			3	4	5	6	7	Non-educational
Informative	1	2	3	4	5	6	7	Uninformative
Superficial	1	2	3	4	5	6	7	Detailed
Not interesting	1	2	3	4	5	6	7	Interesting
Unpleasant	1	2	3	4	5	6	7	Enjoyable
Inspiring	1	2	3	4	5	6	7	Uninspiring
Relevant to me	1	2	3	4	5	6	7	Not relevant to me

#### **Survey items - attitudes**

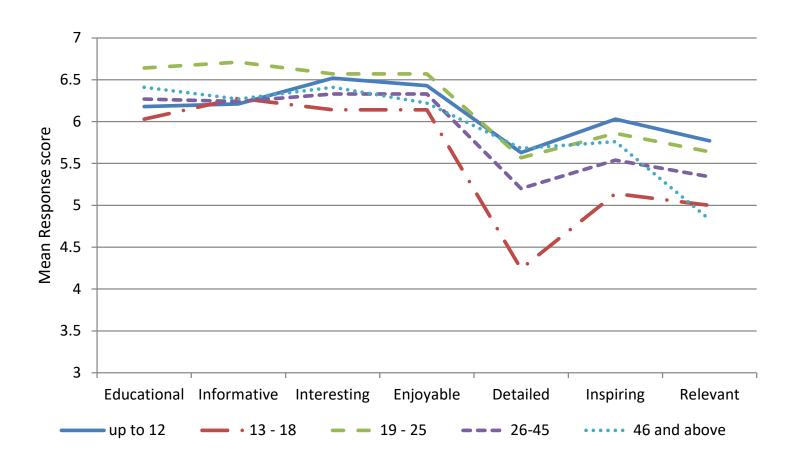


Figure D3. Distribution of mean response scores for different age groups (years)

#### Survey items - personal perceptions

For the following questions, please tick the box which is right for you. Did you have any previous knowledge of biotechnology? Hardly any A little Ouite a bit Some Do you think you learned anything new about biotechnology today? Quite a bit Nothing new A little Some Were you surprised how much biotechnology is part of our everyday life? Not at all A little Quite a bit Some

#### **Survey items - personal perceptions**

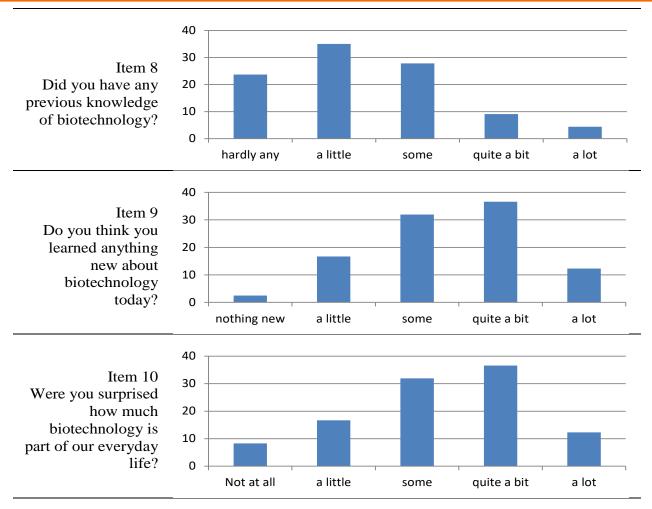


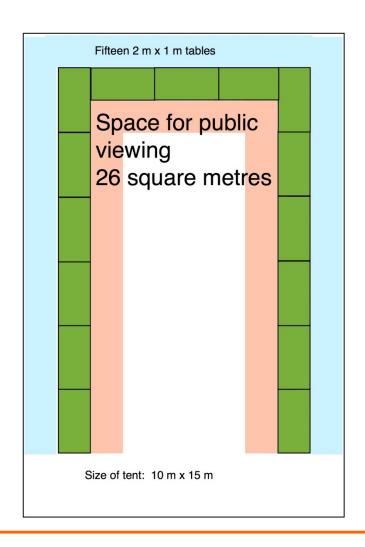
Figure D4. Percentage distribution of responses for Items 8 to 10

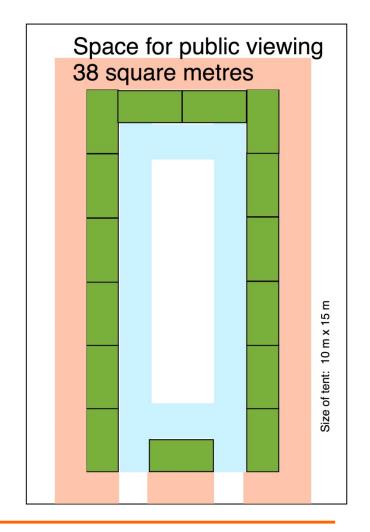
## Tips for booths...

Parking space for prams?

Crowd management and shape of display area

## **Shape of booths...**





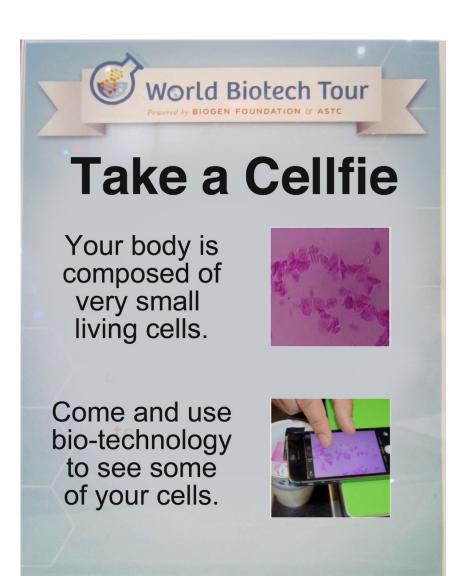
#### Tips for activities...

#### People management and nature of activity

- One table per activity
- Signage and supervision
  - Size of font
  - Width of columns
  - Colour combinations
  - Lamination

#### Signage...





#### Tips for activities...

#### People management and nature of activity

- One table per activity
- Signage and supervision
  - Size of font
  - Width of columns
  - Colour combinations
  - Lamination
- Sequencing of participants
- Use of sound